



QC BASIC SET

#500-508 • INSTRUCTIONS

Includes: MicroBlock® w/ Jura Master Jaws, Small Vise Base, Jura Must Have 5 mm Hex Key, Organizer, Horizontal Inside Ring Holder, Vertical Inside Ring Holder, 10 Plastic Collets, Flat Clamps with Groove

MASTER JAWS


INSTRUCTIONS

Instructions apply to the following product(s):



Removal of Original MicroBlock® Jaws

Skip to **Installation of Master Jaws** unless you need to remove original MicroBlock jaws from a previously purchased vise.






IMPORTANT NOTE:

The MicroBlock® and MicroBlock® XL Jura by GRS sets include a pair of Master Jaws instead of the original jaws with pin holes.

Skip to **Installation of Master Jaws** unless you need to remove original MicroBlock jaws from a previously purchased vise.

Products that include Master Jaws instead of original MicroBlock jaws: #500-508, #500-510, #500-517, #500-526, #500-527

Installation of Master Jaws





[✓]Included with this set.

[♦] Not included with this set. Available separately.

Microblock® shown with Jura Master Jaws #500-018 (See instructions for installation on pg 2).


MICROBLOCK®

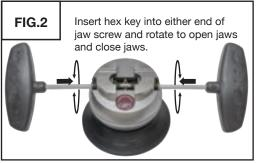
W/ MASTER JAWS

INSTRUCTIONS AND PARTS LIST

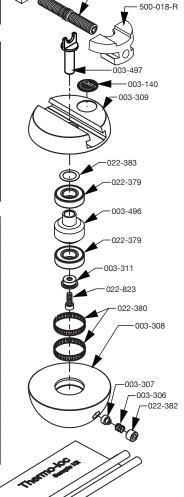
> 006-510 500-018-L

> > 003-317





PART #	DESCRIPTION	QTY
002-067	10-32 x 1/2" SHCS	1
003-140	GRS Label	1
003-306	Drag Spring	1
003-307	Lock Pin	1
003-308	Stainless Steel 80 mm Base	1
003-309	Crown	1
003-311	Bearing Retainer	1
003-496	Bearing Spacer Brake Rotor	1
003-497	Jaw Screw Yoke	1
003-317	Jaw Screw	1
003-679	Thermo-Loc Sample Kit	1
022-379	Shielded Bearing	2
022-380	Tolerance Ring	2
022-382	Flat Nose Set Screw	1
022-383	.015" x .513" x .750" SS Washer	1



003-679

SEATED QC FIXTURES

INSTRUCTIONS

Instructions apply to the following product(s):



500-002























Fixture Attachment







BOTTOM

SIDE

ANGLE

Master Jaw Seat





Fixture Installation






- √Included with this set.
- ♦Not included with this set. Available separately.



INSIDE RING HOLDER SCREW SET

INSTRUCTIONS

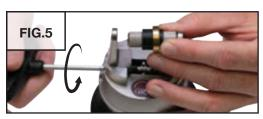



Instructions apply to the following product(s):











ROUND-BASE QC FIXTURES

INSTRUCTIONS

Instructions apply to the following product(s):



500-501



Fixture Attachment







воттом

SIDE

ANGLE

Fixture Installation







[✓]Included with this set.

[♦]Not included with this set. Available separately.




502-002

VERTICAL RING HOLDER

INSTRUCTIONS

Instructions apply to the following product(s):


















ORGANIZERS WITH TAPE ATTACHMENT

INSTRUCTIONS


FIG.1

Instructions apply to the following product(s):



500-523 500-524

Clean organizer back and bench surface with isopropyl alcohol according to manufacturer's instructions.











523-011

















- ✓Included with this set.
- ♦ Not included with this set. Available separately.